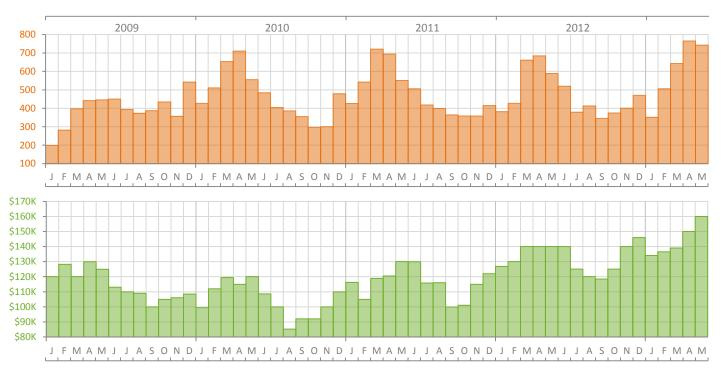
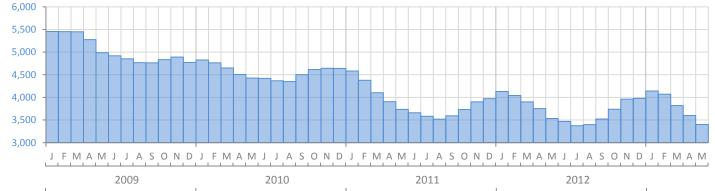
Monthly Market Summary - May 2013 Townhouses and Condos Lee County





	May 2013	May 2012	Percent Change Year-over-Year
Closed Sales	743	589	26.1%
Cash Sales	537	460	16.7%
New Pending Sales	736	538	36.8%
New Listings	711	699	1.7%
Median Sale Price	\$160,000	\$140,000	14.3%
Average Sale Price	\$234,044	\$200,504	16.7%
Median Days on Market	76	75	1.3%
Avg. Percent of Original List Price Received	92.3%	91.4%	1.0%
Pending Inventory	1,084	(No Data)	N/A
Inventory (Active Listings)	3,401	3,534	-3.8%
Months Supply of Inventory	6.9	7.6	-9.4%

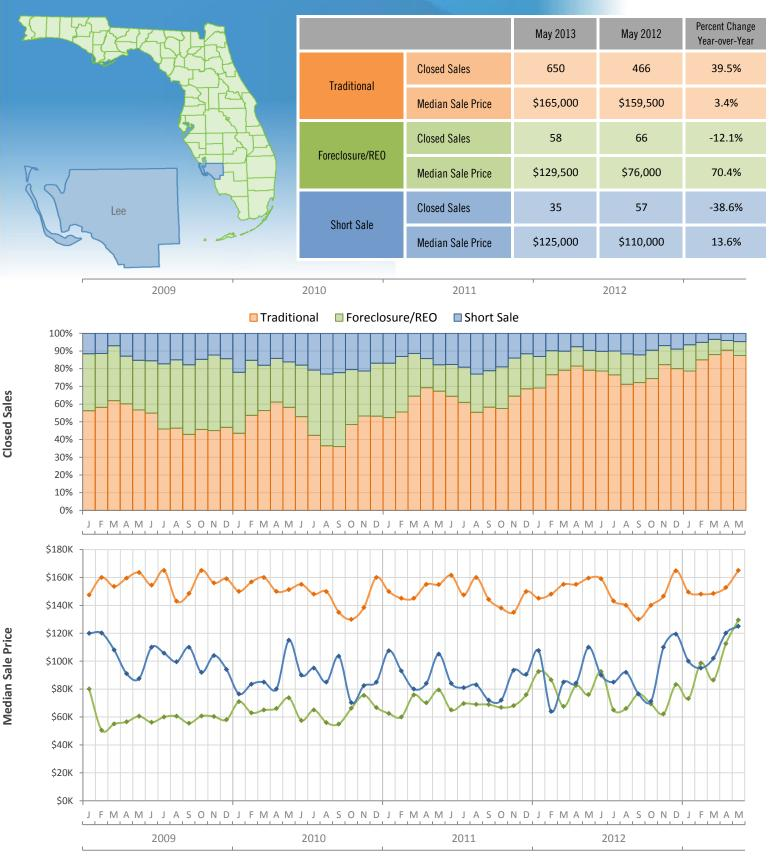




Produced by Florida REALTORS® with data provided by Florida's multiple listing services. Statistics for each month compiled from MLS feeds on the 15th day of the following month. Data released on Thursday, June 20, 2013. Next data release is Monday, July 22, 2013.

Monthly Distressed Market Summary - May 2013 Townhouses and Condos Lee County





Produced by Florida REALTORS® with data provided by Florida's multiple listing services. Statistics for each month compiled from MLS feeds on the 15th day of the following month. Data released on Thursday, June 20, 2013. Next data release is Monday, July 22, 2013.